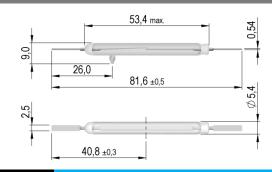


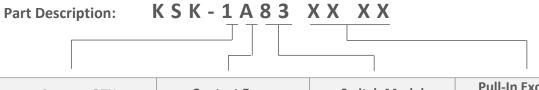
Series Datasheet - KSK-1A83 Reed Switches

www.andiantech.com

KSK-1A83 Reed Switches



- Features: High Power / Voltage / Current, Flat Lead Design
- Applications: Relay, Pump Switch, Generator
- Markets: Test and Measurement, Safety, Food Service & Others



Contact QTY	Contact Form	Switch Model	Pull-In Excitation (AT-Range)
1	A (SPST-NO)	83	100 - 150

Contact Data		Unit
Rated Power (max.) Any DC combination of V&A not to exceed their individual max.'s	50	W
Switching Voltage (max.) DC or peak AC	7,500	V
Switching Current (max.) DC or peak AC	3.0	А
Carry Current (max.) DC or peak AC	5.0	А
Contact Resistance (max.) @ 0.5V & 10mA	100	mOhm
Breakdown Voltage (min.) DC or peak AC	10,000	V
Operating Time (max.) Incl. Bounce; Measured with 40% Overdrive	3.2	ms
Release Time (max.) Measured with no Coil Excitation	1.5	ms
Test Coil	KMS-04	
Insulation Resistance (min.) RH < 45%, 100 V Test Voltage	1010	Ohm
Capacitance (typ.) @ 10kHz across open Switch	1.0	рF




Series Datasheet - KSK-1A83 Reed Switches

www.andiantech.com

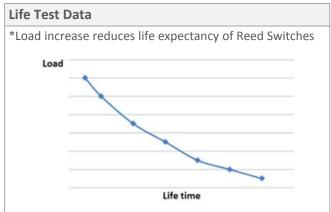
Dimensions (mm)		
Overall Length (max.)	81.6	
Glass Length (max.)	53.4	
Glass Dia (max.)	5.4	
Lead Dia. (max.)	2.5 x 0.54	

Environmental Data		Unit
Shock Resistance (max.) 1/2 sine wave duration 11ms	50	g
Vibration Resistance (max.)	20	g
Operating Temperature	-20 to 130	°C
Storage Temperature	-55 to 130	°C
Soldering Temperature (max.) 5 sec. max.	260	°C



Handing & Assembly Instructions

- Use proper lead clamping or heat sinking techniques to prevent mechanical and/or heat stress to the glass seal during bending, cutting, soldering, and welding
- Mechanical shock as the result of dropping the reed switch typically from a distance of greater than 12" may change it's magnetic sensitivity and/or destroy the switch
- Any form of modification to the switch leads will alter it's magnetic sensitivity
- > Series resistor recommended for >5m cable length



Glossary	Glossary Contact Form		
Form A	NO = Normally Open Contacts SPST = Single Pole Single Throw		
Form B	NC = Normally Closed Contacts SPST = Single Pole Single Throw		
Form C	Changeover SPDT = Single Pole Double Throw		





